



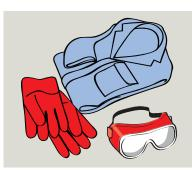
## Product Usage Guide

## PREMIUM



## **BC230**





Use appropriate PPE as indicated in the Safety Data Sheet.



2 Place Safety Signs.



3 Close toilet bowl cover.



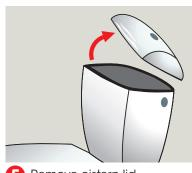
4 Flush toilet to empty cistern tank.

## **Health & Safety**

Please refer to relevant Safety Data Sheet



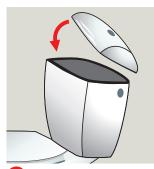




6 Remove cistern lid.



Place block, including wrapper into cistern tank, away from the water inlet.



Replace cistern lid. Add a new cistern block when colour fades.



Remove Safety Signs.

Scan for further product details www.jangro.net